Monkfield Park Primary School

End of KS2 Performance Data 2022 to 2023

Progress score in reading, writing and maths ?

The academic progress that pupils make from the end of key stage 1 to the end of key stage 2.

Reading The banding for this school is 'average' because the confidence interval spans both above and below 0.

Writing

The banding for this school is 'average' because the confidence interval spans both above and below 0.

Maths

The banding for this school is 'average' because the confidence interval spans both above and below 0.

Banding	AVERAGE	
Score	-1.2	
Confidence interval	-2.8 to 0.5	

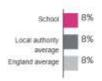
Banding	AVERAGE	
Score	-0.1	
Confidence interval	-1.7 to 1.5	

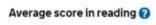
Banding	AVERAGE		
Score	0.0		
Confidence interval	-1.5 to 1.6		

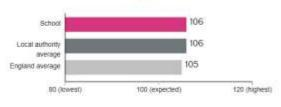
Pupils meeting expected standard in reading, writing and maths ?



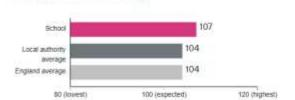
Pupils achieving at a higher standard in reading, writing and maths •







Average score in maths 🕢



Additional measures

You can compare the pupils' results with performance at state-funded schools at local authority and national level.

	School	Cambridgeshire	England
Grammar, punctuation, spelling at the expected standard	83%	71%	72%
► More info			
Grammar, punctuation, spelling at the higher standard	38%	30%	30%

► More info